# FY2022 Annual Results

23 August 2022



# **Disclaimer and important notice**

This presentation has been prepared by Heartland Group Holdings Limited (the Company or Heartland) in relation to its financial statements for the year ended 30 June 2022 (FY2022) and an offer of new shares in the Company (New Shares) by way of:

- a placement to eligible institutional and other selected investors (**Placement**); and
- a share purchase plan offer to existing shareholders of the Company with an address recorded in Heartland's share register which is in New Zealand or Australia (SPP),

in New Zealand under clause 19 of Schedule 1 to the Financial Markets Conduct Act 2013 (FMCA), and in Australia under part 6D.2 of the Corporations Act 2001 (Cth), as notionally modified by Australian Securities and Investments Commission (ASIC) Corporations (Share and Interest Purchase Plans) Instrument 2019/547 and ASIC Instrument 22-0735 (the Corporations Act) (the Placement and the SPP, together, are referred to as the Offer).

#### Information

This presentation contains summary information about the Company and its activities that is current as of the date of this presentation. The information in this presentation is of a general nature and does not purport to be complete nor does it contain all the information which a prospective investor may require in evaluating a possible investment in the Company or that would be required in a product disclosure statement for the purposes of the FMCA. The Company is subject to disclosure obligations that require it to notify certain material information to NZX Limited (NZX) and ASX Limited (ASX). This presentation should be read in conjunction with the Company's financial statements for the year ended 30 June 2022 and other periodic and continuous disclosure announcements released to NZX and ASX (which are available at www.nzx.com and www.asx.com.au under the ticker code "HGH"). No information set out in this presentation will form the basis of any contract.

#### NZX and ASX

The New Shares will be quoted on the NZX Main Board following completion of each of the Placement and the SPP, and an application will be made by Heartland for the New Shares to be quoted on the ASX. Neither NZX nor ASX accepts any responsibility for any statement in this presentation. NZX is a licensed market operator, and the NZX Main Board is a licensed market under the FMCA.

#### Not financial product advice

This presentation does not constitute legal, financial, tax, accounting, financial product or investment advice or a recommendation to acquire the Company's securities (including the New Shares), and has been prepared without taking into account the objectives, financial situation or needs of individuals. Before making an investment decision, prospective investors should consider the appropriateness of the information having regard to their own objectives, financial situation and needs and consult a financial adviser, solicitor, accountant or other professional adviser if necessary.

#### Investment risk

An investment in securities in the Company is subject to investment and other known and unknown risks, some of which are beyond the control of the Company. Pages 41-43 (Key Risks) of this presentation includes a non-exhaustive summary of certain key risks associated with the Company and the Offer. The Company does not guarantee the performance of the Company or any return on any securities of the Company.

#### Not an offer

This presentation is not a prospectus or product disclosure statement or other offering document under New Zealand or Australian law or any other law (and will not be filed with or approved by any regulatory authority in New Zealand, Australia or any other jurisdiction). This presentation is for information purposes only and is not an invitation or offer of securities for subscription, purchase or sale in any jurisdiction. Any decision to purchase New Shares in the SPP must be made on the basis of all information provided in relation to the Offer, including information to be contained or referred to in a separate offer document which will be available following its release via NZX and ASX (Offer Document). Any eligible shareholder who wishes to participate in the SPP should consider the Offer Document in deciding to apply under that offer. Anyone who wishes to apply for New Shares under the SPP will need to apply in accordance with the instructions contained in the Offer Document. The distribution of this presentation outside New Zealand or Australia may be restricted by law. Any recipient of this presentation who is outside New Zealand or Australia must seek advice on and observe any such restrictions. Refer to Appendix 4 of this presentation (International Offer Restrictions) for information on restrictions on eligibility criteria to participate in the Placement.

#### **Restrictions on distribution**

The information in this presentation has been prepared on the basis that all offers of New Shares under the Placement will be made to Australian resident investors to whom an offer of shares for issue may lawfully be made without disclosure under Part 6D.2 of the Corporations Act 2001 (Cth) (Corporations Act) because of sections 708(8) to 708(11) of that act. This presentation is not a prospectus, product disclosure statement or any other form of disclosure document regulated by the Corporations Act and has not been and will not be lodged with ASIC. ASIC takes no responsibility for the contents of this presentation. Accordingly, this presentation may not contain all information which a prospective investor may require to make a decision whether to subscribe for New Shares and it does not contain all of the information which would otherwise be required by Australian law to be disclosed in a prospectus, product disclosure statement or any other form of disclosure document regulated by the Corporations Act. This presentation is not for distribution or release to US wire services or in the United States. This presentation does not constitute an offer to sell, or the solicitation of an offer to buy, any securities in the United States. The New Shares have not been, and will not be, registered under the US Securities Act of 1933 (US Securities Act), or the securities laws of any state or other jurisdiction of the United States. Accordingly the New Shares may not be offered or sold, directly or indirectly, in the United States, except in transactions exempt from, or not subject to, registration under the US Securities Act and applicable securities laws of any state or other jurisdiction of the United States.

## **Disclaimer and important notice**

#### **Financial data**

All dollar values are in New Zealand dollars (NZ\$ or NZD) unless otherwise stated.

This presentation includes certain financial measures that are "non-GAAP (generally accepted accounting practice) financial information" under Guidance Note 2017: 'Disclosing non-GAAP financial information' published by the New Zealand Financial Markets Authority, "non-IFRS financial information" under ASIC Regulatory Guide 230: 'Disclosing non-IFRS financial information' and "non-GAAP financial measures" within the meaning of Regulation G under the U.S. Exchange Act of 1934. Disclosure of such non-GAAP financial measures in the manner included in this presentation would not be permissible in a registration statement under the U.S. Securities Exchange Act of 1934. Such financial information and financial measures (including underlying profit or loss, underlying ROE, underlying CTI ratios and underlying EPS) do not have standardised meanings prescribed under New Zealand equivalents to International Financial Reporting Standards (NZ IFRS), Australian Accounting Standards (AAS) or International Financial Reporting Standards (IFRS) and therefore, may not be comparable to similarly titled measures presented by other entities.

Because the Company complies with accounting standards, investors know that comparisons can be made with confidence between reported profits and those of other companies, and there is integrity in the Company's reporting approach. These non-GAAP figures are provided as a supplementary measure for readers to assess the Company's performance alongside NZ GAAP reported measures, where one-offs, both positive and negative, can make it difficult to compare profits between years. However, these do not have standardised meanings and should not be viewed in isolation nor considered a substitute for measures reported in accordance with NZ GAAP. Non-GAAP financial information has been subject to review by KPMG.

#### Disclaimer

None of the Company, Jarden Securities Limited (Lead Manager), or Jarden Partners Limited (Underwriter), nor their respective related companies and affiliates including, in each case, their respective shareholders, directors, officers, employees, agents and advisers, as the case may be (Specified Persons), have independently verified or will verify any of the content of this presentation and none of them are under any obligation to you if they become aware of any change to or inaccuracy in the information in this presentation.

To the maximum extent permitted by law, each Specified Person disclaims and excludes all liability (whether in tort (including negligence) or otherwise) for any direct or indirect loss, damage or other consequence (whether foreseeable or not) suffered by any person: from the use of or reliance on the information contained in, or omitted from, this presentation; from refraining from acting because of anything contained in or omitted from this presentation; or otherwise arising in connection therewith (including for negligence, default, misrepresentation or by omission and whether arising under statute, in contract or equity or from any other cause). To the maximum extent permitted by law, no Specified Person makes any representation or warranty, either express or implied, as to the currency, fairness, accuracy, completeness or reliability of the information contained in this presentation. You agree that you will not bring any proceedings against or hold or purport to hold any Specified Person liable in any respect for this presentation or the information in this presentation and waive any rights you may otherwise have in this respect.

None of the Lead Manager or the Underwriter or any of their respective affiliates, related bodies corporate, directors, officers, partners, employees, agents or advisers have authorised, permitted or caused the issue, submission, dispatch or provision of this presentation and none of them makes or purports to make any statement in this presentation and there is no statement in this presentation which is based on any statement by any of them. None of the Lead Manager or the Underwriter or any of their respective affiliates, related bodies corporate, directors, officers, partners, employees, agents or advisers take responsibility for any part of this presentation, or the Offer, and make no recommendations as to whether you or your related parties should participate in the Offer, nor do they make any representations or warranties to you concerning the Offer. You represent, warrant and agree that you have not relied on any statements made by the Lead Manager, Underwriter, or their respective affiliates, related bodies corporate, directors, officers, partners, employees, agents or advisers in relation to the Offer and you further expressly disclaim that you are in a fiduciary relationship with any of them. No person named in this presentation or any of their affiliates accept or shall have any liability to any person in relation to the distribution of this presentation from or in any jurisdiction.

This presentation contains data sourced from and the views of independent third parties. In such data being replicated in this presentation, no Specified Person makes any representation, whether express or implied, as to the accuracy of such data. The replication of any views in this presentation should not be treated as an indication that the Company or any other Specified Person garees with or concurs with such views.

#### **Forward-looking statements**

This presentation may contain certain forward-looking statements with respect to the financial condition, results of operations and business of the Company. Forward-looking statements can generally be identified by the use of words such as 'project', 'foresee', 'plan', 'expect', 'aim', 'intend', 'anticipate', 'believe', 'estimate', 'may', 'should', 'will' or similar expressions, Forward-looking statements in this presentation include statements regarding the timetable, conduct and outcome of the Offer and the use of proceeds thereof, Heartland's strategies and future plans and Heartland's future financial performance. Any indications of, or guidance or outlook on, future earnings or financial position or performance and future distributions are also forward-looking statements. All such forward-looking statements involve known and unknown risks, significant uncertainties, assumptions, contingencies, and other factors, many of which are outside the control of the Company, which may cause the actual results or performance of the Company to be materially different from any future results or performance expressed or implied by such forward-looking statements. Such forward-looking statements speak only as of the date of this presentation. Except as required by law or regulation (including the NZX Listing Rules and the ASX Listing Rules), the Company undertakes no obligation to update these forward-looking statements for events or circumstances that occur subsequent to the date of this presentation or to update or keep current any of the information contained herein. Any estimates or projections as to events that may occur in the future (including projections of revenue, expense, net income and performance) are based upon the best judgement of the Company from the information available as of the date of this presentation. A number of factors could cause actual results or performance to vary materially from the projections, including the risk factors set out in this presentation. Investors should consider the forward-looking statements in this presentation in light of those risks and disclosures. You are strongly cautioned not to place undue reliance on any forward-looking statements, particularly in light of the current economic climate and the significant volatility, uncertainty and disruption caused in relation to the Company and otherwise by the COVID-19 pandemic.

#### Past performance

#### General

#### Acceptance

By attending or reading this presentation, you agree to be bound by the foregoing limitations and restrictions and, in particular, will be deemed to have represented, warranted, undertaken and agreed that: (i) you have read and agree to comply with the contents of this Disclaimer and Important Notice; (ii) you are permitted under applicable laws and regulations to receive the information contained in this presentation; and (iii) you will base any investment decision solely on information released by the Company via NZX and ASX (including, in the case of the SPP, the Offer Document).

Past performance information provided in this presentation is given for illustrative purposes only and should not be relied upon as (and is not) a promise, representation, warranty or guarantee as to the past, present or future performance of the Company.

For the purposes of this Disclaimer and Important Notice, "presentation" means the slides, any oral presentation of the slides by the Company, any question-and-answer session that follows that oral presentation, hard copies of this presentation and any materials distributed at, or in connection with, that presentation.

The information and opinions contained in this presentation are provided as at the date of this presentation and are subject to change without notice. Subject to the NZX and ASX Listing Rules, the Company reserves the right to withdraw, or vary the timetable for, the Placement and/or the SPP, without notice.

### Contents

01	Executive summary	Page 5
02	FY2022 highlights	Page 6 – 9
03	Financial results	Page 10 – 14
04	Strategic update	Page 15 – 19
05	Divisional summary	Page 20 – 30
06	Funding, liquidity and capital update	Page 31 – 34
07	Regulatory update and outlook	Page 35 – 37
08	Proposed equity raise	Page 38 – 43
09	Appendices	Page 44 – 48



## **Executive summary**

#### **Financial results and trading update**

- Achieved net profit after tax (NPAT) and earnings per share (EPS) growth of 9.3% and 8.1% respectively vs FY2021.
- Cost to income (CTI) ratio of 43.6%, down 3.2 percentage points (pps). Underlying CTI ratio of 42.5%, down 2.3 pps.
- Completed acquisition of StockCo Holdings 2 Pty Ltd and StockCo Australia Management Pty Limited (together, StockCo Australia).
- Increased AU Reverse Mortgage market share from 29.3% to 33.1%<sup>1</sup>, with origination share of 74%<sup>2</sup>.

#### Strategic vision

- A focused strategic vision to provide best or only products via scalable digital platforms, achieved through:
  - Business as Usual Growth
  - Frictionless Service at the Lowest Cost
  - Expansion in Australia
  - Acquisitions.
- Heartland continues to explore options to establish or acquire an authorised deposit-taking institution (ADI) licence in Australia.

#### Capital raising overview<sup>3</sup>

- \$200 million equity raising comprising:
  - \$130 million fully underwritten placement (Placement)
  - \$70 million non-underwritten share purchase plan (SPP), with the ability for Heartland to accept oversubscriptions at its discretion.
- Proceeds will be used to repay the A\$158 million acquisition finance facility outstanding in relation to the recent acquisition of StockCo Australia, and to provide additional growth capital for Heartland's existing businesses in Australia and New Zealand.
- The structure is designed to avoid volatility, but primarily to address Heartland's share liquidity due to low levels of institutional investment. This is important in driving long-term value for all shareholders, by attracting depth of investment and widening demand.

<sup>&</sup>lt;sup>1</sup> Based on APRA ADI Property Exposure and Heartland Finance data as at 31 March 2021 and 31 March 2022.

<sup>&</sup>lt;sup>2</sup> Based on APRA ADI Property Exposure and Heartland Finance data for the 12 months to 31 March 2022.

<sup>&</sup>lt;sup>3</sup> Heartland's largest shareholder, Harrogate Trustee Limited, has pre-committed to participate in the Placement to maintain a minimum shareholding of 9.8% following completion of the Equity Raise. The Placement is fully underwritten by Jarden Partners Limited.

# FY2022 highlights



# **Financial highlights**

#### **Financial** position

\$6,196m

GROSS FINANCE RECEIVABLES<sup>3</sup>

+23.5% vs June 2021

### \$6,171m

BORROWINGS

+26.9% vs June 2021

\$809m

EQUITY

+6.2% vs June 2021

11.4%

EQUITY/TOTAL ASSETS

- 2.0 pps vs June 2021

Underlying net interest margin (**NIM**) 4.16% (-19 basis points (**bps**) vs FY2021).

Underlying average interest earning assets +\$599.5m (+11.2% vs FY2021).

Net interest income \$250.1m +7.1% vs FY2021

### NPAT<sup>1</sup> \$95.1m

+9.3% vs FY2021

\$96.1m (+9.3%) on an underlying basis

Impairment expense \$13.8m

Underlying impairment expense \$15.7m (+4.9% vs FY2021).

Underlying impairment expense ratio 0.29% (-2 bps vs FY2021).

<sup>1</sup>Reported FY2022 results include StockCo Australia earnings contribution since completion of the acquisition on 31 May 2022. Refer to Appendix 3 for reconciliation between reported and underlying NPAT result. <sup>3</sup> Gross finance receivables (Receivables) also include Reverse Mortgages and StockCo Australia. <sup>4</sup> Adjusted for the impact of StockCo Australia. <sup>5</sup>Impairment expense as a percentage of average receivables.



Underlying other operating income \$13.7m (+1.2% vs FY2021).

Underlying operating expenses (OPEX) \$111.4m (+0.6% vs FY2021).

Underlying CTI ratio 42.5% (-2.3 pps vs FY2021).

**Financial** performance

4.16%

NET INTEREST MARGIN<sup>4</sup>

-19 bps vs FY2021

43.6%

COST TO INCOME RATIO

-3.2 pps vs FY2021

0.25%

IMPAIRMENT EXPENSE RATIO<sup>5</sup>

-6 bps vs FY2021

#### **Financial** return

12.1%

**RETURN ON EQUITY** 

+21 bps vs FY2021

**16.1cps** 

EARNINGS PER SHARE

+1.2 cents per share (cps) vs FY2021

<sup>2</sup> Other operating income (OOI) includes fair value gains/losses on investments.

# Impairments, provisioning and operating environment

- The current operating environment continues to present challenges, with heightened geopolitical tensions and rising inflation contributing to increasing cost of living and rapidly rising interest rates.
- Heartland remains focused on ensuring support is provided to customers who may be struggling in the current environment. Notwithstanding these pressures, Heartland's loan portfolios have performed strongly. Underlying impairment expense ratio was 29 bps in FY2022, 2 bps lower than in FY2021.
- Impairment expense was \$13.8 million, \$1.2 million (7.7%) down on FY2021. This includes the net benefit of \$1.6 million due to the release of Heartland's \$9.6 million COVID-19 Overlay, partially offset by the newly created \$8.0 million Economic Overlay.
- Excluding this and the impacts of the acquisition of StockCo Australia, underlying impairment expense was \$15.7 million, \$0.7 million (4.9%) higher than in FY2021.
- While the Receivables portfolio recorded strong growth during the year, impairment expense benefitted from an improved book quality as a result of the continued tilt of the portfolio mix towards lower risk assets.
- Heartland's COVID-19 Overlay of \$9.6 million, taken in FY2020, has been released in full.
- The Overlay was taken to provide a buffer against any future losses that the uncertainty of COVID-19 may have given rise to. Heartland now has more certainty around those impacts than in 2020, and its lending portfolios have benefited from improved quality as the portfolio mix has moved towards higher quality and lower risk assets.
- The Overlay has not been utilised by Heartland, and there is no longer any basis for retaining it.
- However, given the above-mentioned uncertainty and economic pressures facing businesses, it has been considered prudent to create an Economic Overlay of \$8.0 million. The Economic Overlay will provide more resilience in areas such as Business Relationship lending and Asset Finance which have larger loan sizes.



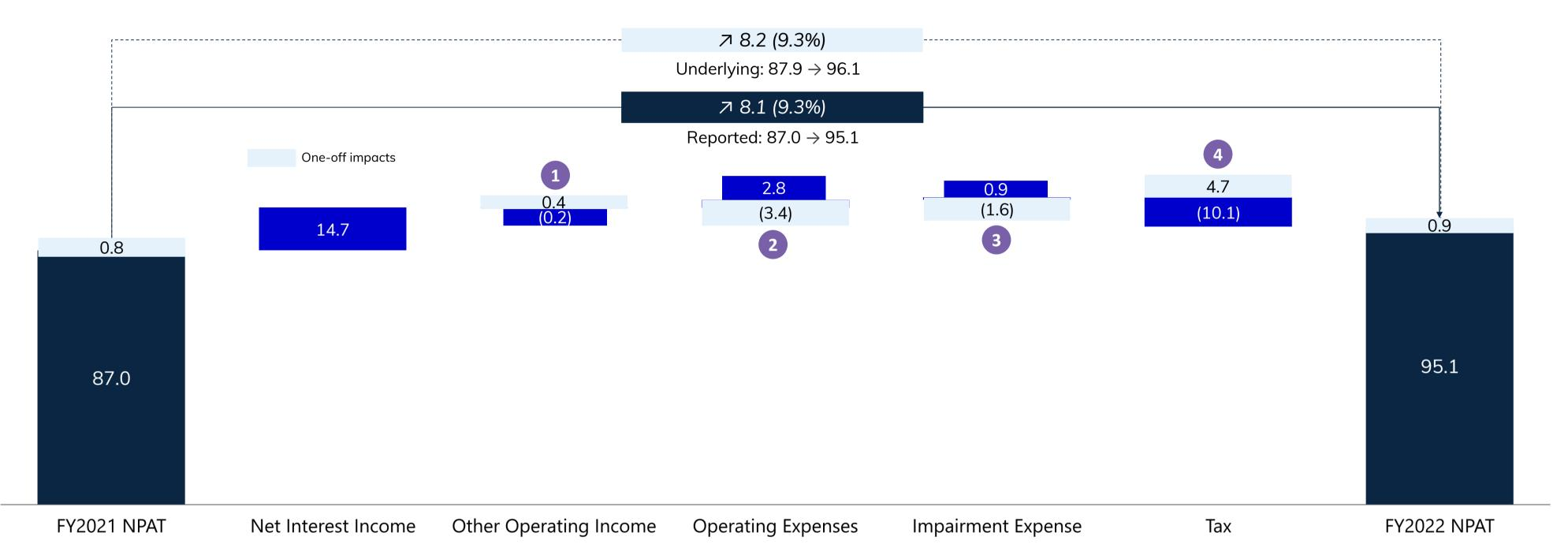
- Heartland's portfolio mix has continued to move towards higher quality and lower risk assets.
- For example, Heartland's Reverse Mortgage portfolios in New Zealand and Australia have grown considerably and continue to perform very strongly.
- Heartland's Home Loans portfolio has grown significantly conservative lending standards mean this book has performed very strongly and is expected to be highly resilient to house price reductions and other potential economic shocks.
- Livestock, which has historically proven to be a resilient portfolio, has also grown significantly.
- Motor has not only grown, but has also benefited from improved quality as the volume of new car business in that book continues to increase.
- At the same time, Heartland's Personal Loans portfolio has reduced.
- Heartland's total (collective and specific) provisions as at 30 June 2022 were \$52.0 million, with a coverage ratio of 1.24%. This is a reduction from the coverage ratio of 1.61% as at 30 June 2021, but is reflective of the improved quality and mix of Heartland's portfolios (including the growth of online Home Loans and Livestock Finance, and the reduction of the Harmoney Corp Limited (Harmoney) personal loans channel). This improved quality is evidenced by the percentage of Heartland's receivables that attract a lifetime expected credit loss provision reducing from 6.32% as at 30 June 2021, to 3.92% as at 30 June 2022.<sup>1</sup>

<sup>1</sup>Heartland is not required to hold provisions in respect of its Reverse Mortgage portfolios, and so the coverage ratio does not include those portfolios at fair value, which is currently determined to be the face value of those loans. There is potential for loss from those loans, however it is immaterial in the context of the face value of the loans, and does not impact Heartland's determination that fair value of those loans is their face value.

# Financial results



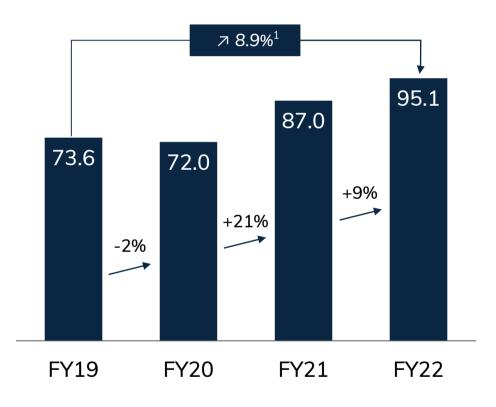
# Growth in profitability



- FY2021 one-offs: \$4.1 million net fair value gain on equity investments. FY2022 one-offs: (i) \$16.7 million hedge accounting impacts, (ii) (\$13.0 million) net fair value loss on equity investments. 1
- 2 FY2021 one-offs: (i) \$4.3 million voluntarily accelerated amortisation, (ii) \$1.7 million aged items write-off and provision, (iii) \$0.9 million other non-recurring items. FY2022 one-offs: (i) \$2.9 million voluntary amortisation of intangibles (ii) \$1.0 million other non-recurring items (iii) (\$0.5 million) aged items provision.
- FY2022 one-offs: (i) (\$9.6) million COVID-19 Overlay release, (ii) \$8.0 million newly created Economic Overlay. 3
- FY2021 one-offs: \$1.9 million tax impact on one-offs. FY2022 one-offs: (i) (\$1.4 million) non-recurring adjustments, (ii) \$4.2 million tax impact on one-offs. 4

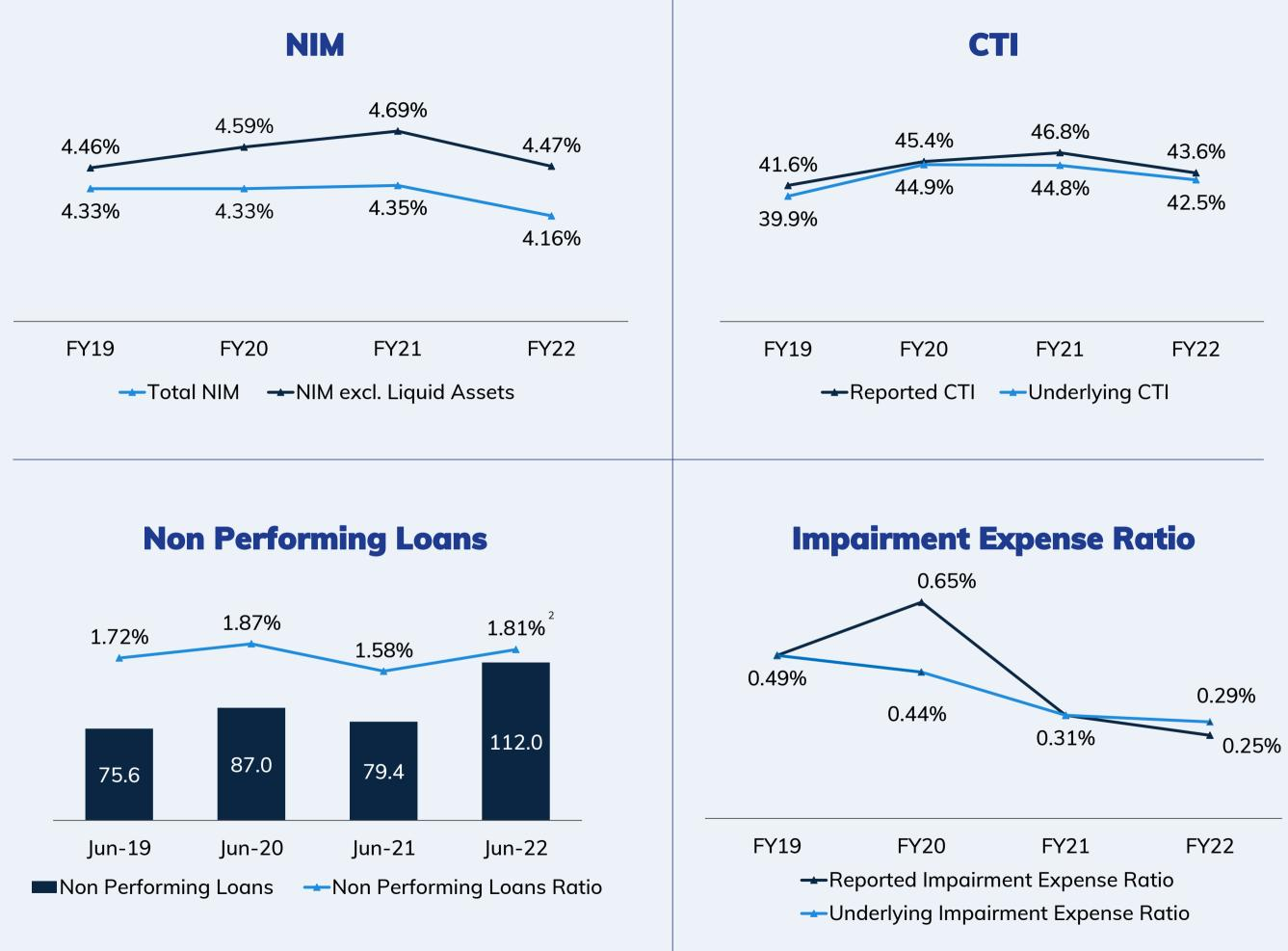
# Key performance measures

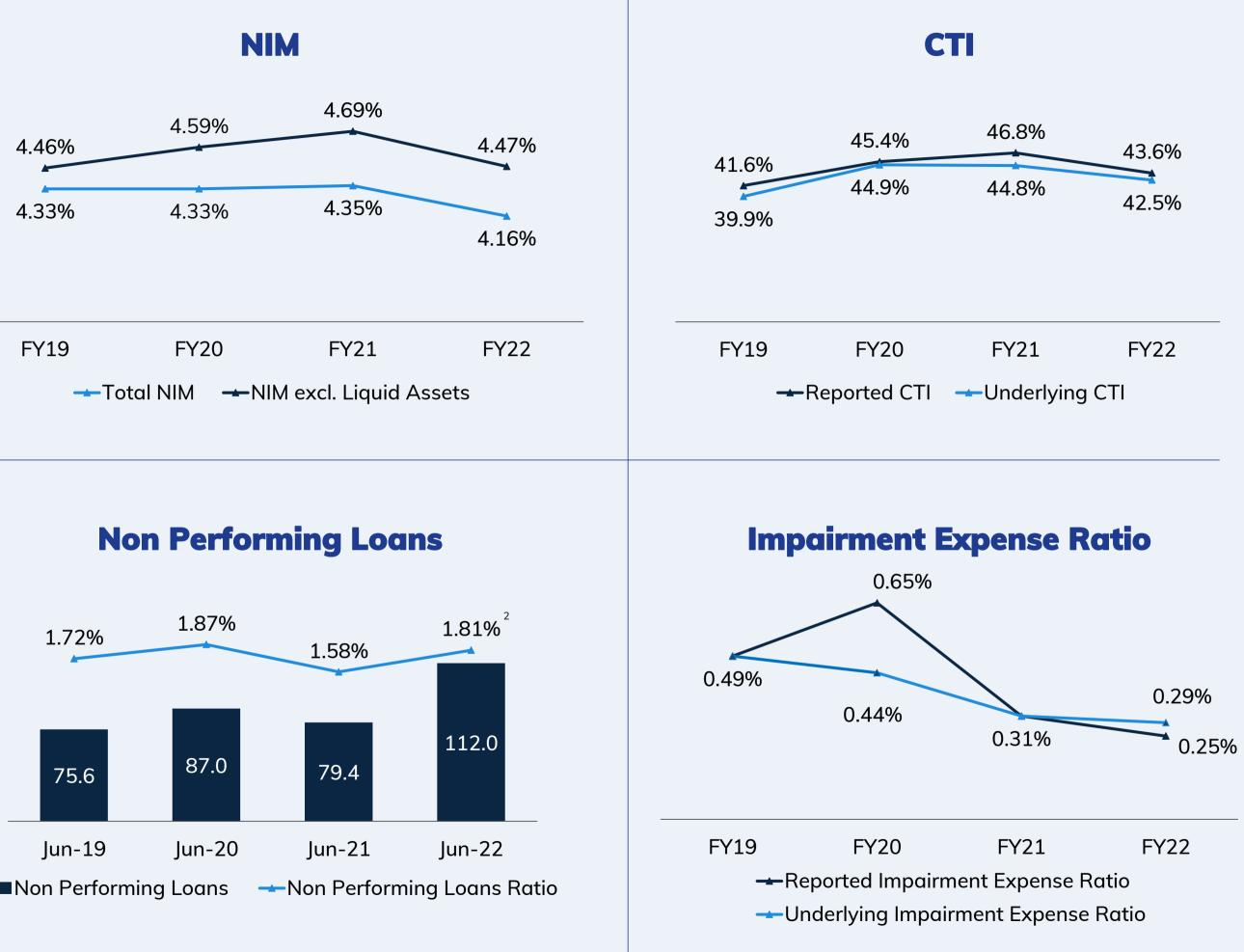
### NPAT (\$ million)



#### Note:

- NIM is calculated as net interest income/average gross interest earning assets, adjusted for the impact of StockCo Australia.
- Impairment expense ratio is calculated as impairment expense/average gross finance receivables.
- Underlying CTI ratio and impairment expense ratio exclude one-off impacts. Refer to Appendix 3 for reconciliation between reported and underlying result.

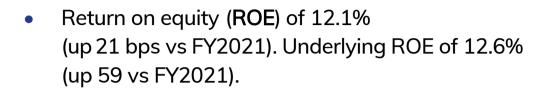




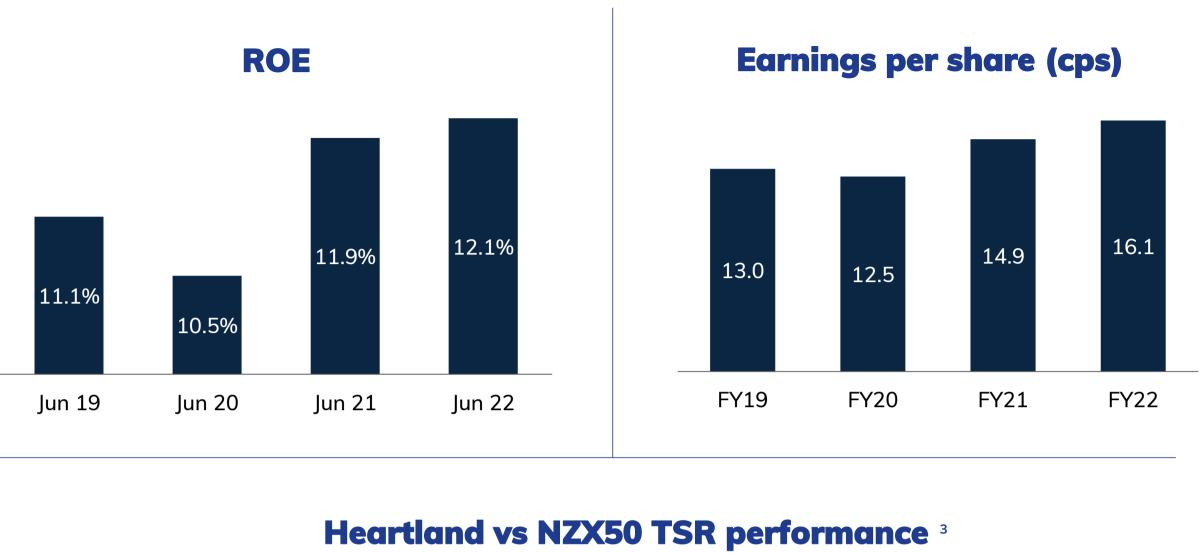
<sup>1</sup>Compounded annual growth rate for the period FY2019-FY2022.

<sup>2</sup>Increase in non performing loans (NPL) is primarily due to strong growth, with NPL ratio trending near historical averages.

### Shareholder return

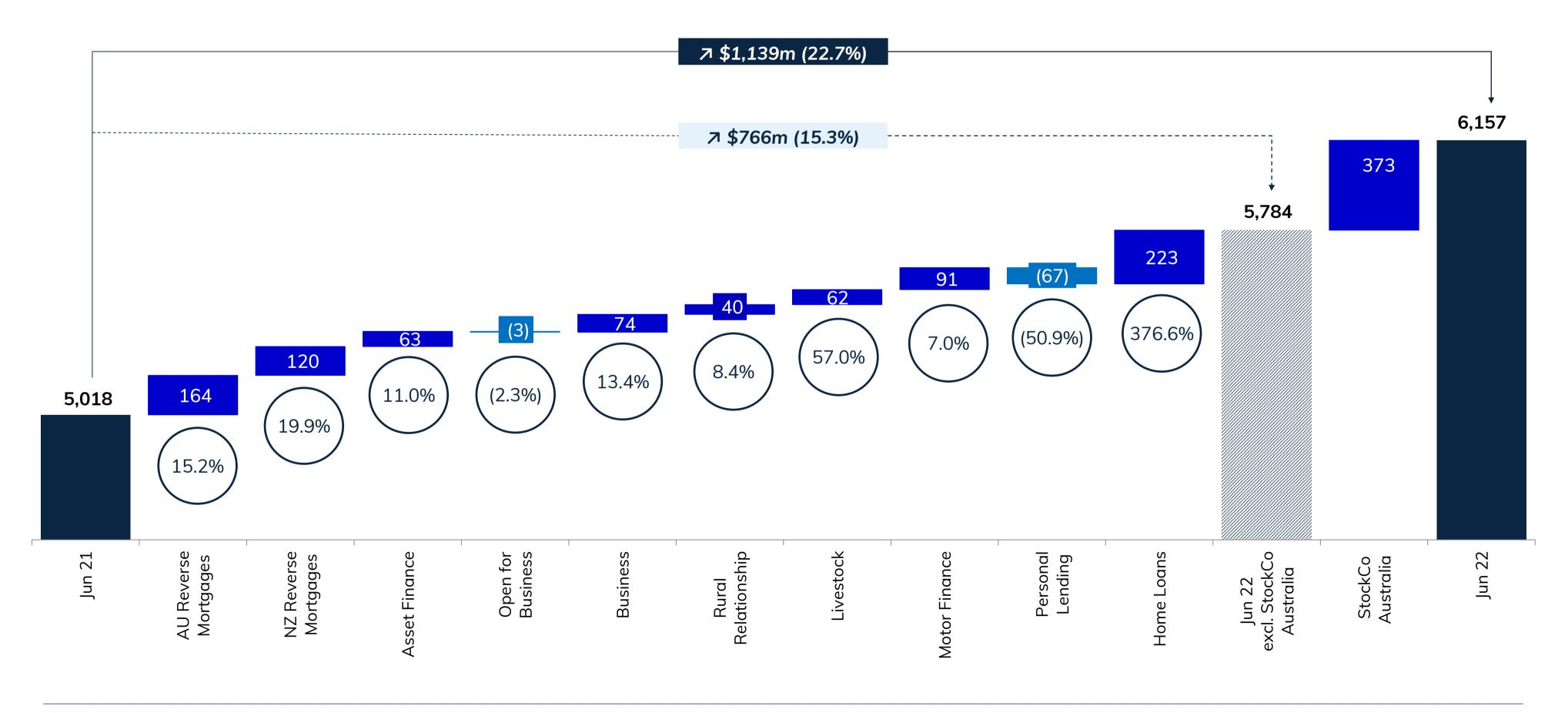


- Earnings per share (EPS) of 16.1 cps, • up 1.2 cps compared with FY2021.
- Final dividend of 5.5 cps, taking FY2022 total dividend to 11.0 cps (flat on FY2021).
- Full year payout ratio of 68%, compared with the average • over the last three years of 69%.
- Dividend yield of 7.1%<sup>1</sup> (FY2021: 7.1%<sup>2</sup>).
- Five year total shareholder return (TSR) of 66.9%, (19 August 2017 – 19 August 2022) compared with the NZX50 Index TSR of 56.7% in the same period.
- Heartland's Dividend Reinvestment Plan (DRP) is suspended for this dividend due to the proposed equity raise.





### Growth in receivables



Note: The graph shows FY2022 growth in receivables by portfolio excluding the impact of changes in FX rates. All figures in NZ\$m.

# Strategic update



# Strategic progress

Heartland's strategic vision is to provide **best or only products via scalable digital platforms**, achieved through the four pillars below.

#### **Business** as usual growth

### Ð≡

Reported on in divisional summary section, page 20.

Launched new products: 90 Day Notice Saver and Dairy Direct.



Heartland Bank awarded Canstar's 2022 Savings Bank of the Year (fifth consecutive year).



NZ Reverse Mortgages remains Consumer Trusted (fifth consecutive year).



**Frictionless service** 

at the lowest cost

120% increase in Heartland Bank mobile app users.



Ongoing development of **new functionality** and digital platforms to enable increased self-service.



**Underlying CTI ratio** reduced from 44.8% in FY2021 to 42.5% in FY2022.



Core banking system upgrade underway.

### Australia







### **Expansion in**



Launched **Express Reverse Mortgage**.



AU Reverse Mortgages received various awards for excellence in the sector.

AU Reverse Mortgage market share of 33.1% at 31 March 2022.<sup>1</sup>

Well-Life Loan and Reverse Mortgage product adjustments to increase eligible market.

#### Acquisitions





Successfully completed the **acquisition of** StockCo Australia.

Exploring options to establish or acquire an ADI in Australia.



**Exploring acquisitions** where there is a fit with Heartland's strategic vision and the opportunity to add value, either as a means of adding scale or technology.

## Sustainability

Heartland's sustainability framework is built on three key pillars: environmental conservation, social equity and economic prosperity.

#### **Environmental Conservation**

**31% absolute reduction in Greenhouse** Gas emissions (21% adjusted for COVID-19) from FY2019 baseline.

Percentage of "new generation" (electric and hybrid) vehicles financed increased steadily over the year and continues to climb as Heartland's key partners increase production of new generation vehicles.



23% of vehicle fleet replaced with hybrid alternatives.

Preparation and contribution to **new** climate-related disclosures in NZ (coming into effect from FY2024).

### **Social** equity



Rainbow Tick achieved in November 2021.



2022 HRNZ Awards finalist in the Leader Māori HR award category for Manawa Ako internship programme.



93% of employees resonate with Heartland's mātāpono (values) as important values to them.



Ø

Gender pay gap of 23% (8% below **Financial and Insurance Services** industry average), Māori and Pasifika pay gaps each 25%.<sup>1</sup>

Heartland Trust<sup>2</sup> grants totalled \$501,933 to community groups and organisations.

#### **Economic** prosperity

Enabled more than 40.000 New Zealanders and Australians to live a more comfortable retirement through a reverse mortgage.

Offered customer cost savings through some of New Zealand's lowest mortgage rates.



Delivered shareholder return as described on page 13.

<sup>2</sup> The Heartland Trust is a registered charitable trust which is independent from, but closely supported by Heartland and Heartland Bank

### StockCo Australia

- On 31 May 2022, Heartland completed the acquisition of StockCo Australia.
- Total consideration was A\$154.4 million<sup>1</sup>, funded through a A\$158 million bridge facility provided by a major Australasian financial institution.
- At the same time, a new long-term syndicated securitisation warehouse was executed with A\$300 million of senior funding provided by two major Australasian financial institutions.
- StockCo Australia specialises in livestock finance for cattle and sheep farmers across Australia (74% cattle/26% sheep), with total assets of A\$358 million and a leading position in the market, estimated to be A\$7 billion<sup>2</sup>.
- Heartland's focus is to build on StockCo Australia's position as a market-leading provider of specialist livestock finance for cattle and sheep farmers across Australia.
- Transaction costs of \$1.2 million were expensed in FY2022 and StockCo Australia contributed \$1.4 million to FY2022 NPAT (excluding bridge finance costs).
- StockCo Australia is projected to contribute A\$10 million to A\$12 million to FY2023 NPAT.

#### Key operating metrics

Number of customers

Cumulative Loss Rate

FY22 Gross Yield

Weighted average tenor

#### **Acquisition metrics**

Cash and cash equivalents

Livestock receivables

Other assets

**Total assets** 

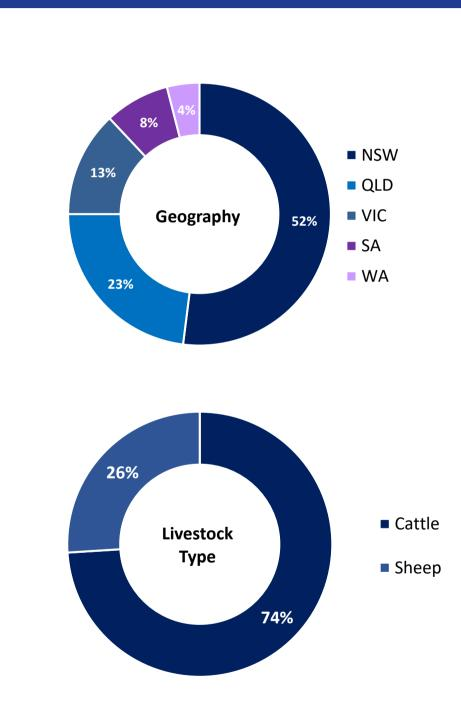
Borrowings

Other liabilities

**Total liabilities** 

Net assets acquired

Goodwill on acquisition



#### **Diversified loan portfolio**

1,579
0.02%
11.4%
6.1 months

A\$8.7m
A\$339.9m
A\$9.4m
A\$358.0m

A\$327.1m
A\$1.2m
A\$325.9m

A\$30.9m **A\$124.9m** 

<sup>&</sup>lt;sup>1</sup> Including A\$1.6 million of deferred consideration payable subject to performance hurdles.

<sup>&</sup>lt;sup>2</sup> Based on Australia Bureau of Statistics total rural debt and StockCo Australia data

# Further opportunities for growth in Australia

- Heartland has been exploring opportunities to establish or acquire an ADI in Australia. Becoming a bank through an ADI in Australia would make possible a number of benefits:
  - access to a deep and efficient pool of funding to support ongoing growth;
  - potential uplift in margin, to the extent that retail funding rates are less than wholesale rates; and
  - a platform to extend Heartland's best or only strategy into Australia.
- The aim is to create the potential for a digital bank which, once Heartland assets are transferred into it, would be profitable. This, together with Heartland's best or only strategy, provides the opportunity for a differentiated proposition.
- To this end, Heartland has entered into a non-binding memorandum of understanding (MoU) with Avenue Hold Limited (Avenue Hold) in relation to the potential acquisition of Avenue Hold and its subsidiary Avenue Bank Limited (Avenue Bank). Avenue Bank is a restricted ADI and is seeking to progress to becoming a full ADI.
- Any establishment or acquisition by Heartland of an ADI in Australia would be subject to regulatory approvals.
- Subject to regulatory approvals and transaction completion, Heartland's existing businesses in Australia would be transferred to sit in or under Avenue Bank, and this would be the vehicle for growth in Australia.
- In accordance with the MoU, Heartland has made an initial subscription for \$5 million of capital in Avenue Hold. Heartland's due diligence review is continuing, as is negotiation of binding transaction documentation. Completion of any transaction is expected to be conditional upon a number of matters (which may include Heartland securing acquisition funding, Heartland being satisfied as to the likelihood of Avenue Bank progressing to being a full ADI, Avenue Hold shareholder support of the transaction, receipt of all necessary regulatory approvals (including from APRA and the RBNZ), and the absence of any material adverse change).
- Any requirements or conditions of regulatory approvals (including capital and liquidity requirements for the bank and relevant business of Heartland held below Heartland's top-level holding company in Australia, Heartland Australia Holdings Pty Limited (HAH)) will:
  - become known only as engagement with APRA and RBNZ progresses; and
  - be relevant to Heartland's decision to proceed with the transaction.
- It is currently expected that completion of any acquisition would take place no earlier than the last quarter of FY2023, and possibly not until the first half of FY2024. The consideration payable by Heartland on completion is expected to be A\$49 million, subject to adjustments.
- For regulatory reasons, Heartland would be required to hold any ADI in Australia through an Australian incorporated non-operating holding company (NOHC) which is approved and regulated by APRA. It is currently anticipated that HAH would be the appropriate vehicle to apply to APRA for authority to act as a NOHC. To pre-position HAH for this opportunity, Heartland is seeking the consent of the RBNZ for HAH to also act as the NOHC of Heartland Bank in New Zealand. This would not result in any change to Heartland Bank's beneficial ownership. This engagement with RBNZ is at an early stage.

# Divisional summary



### **Reverse Mortgages portfolio analytics**

#### **NEW ZEALAND**

Average Ioan size	\$116,728
Weighted average borrowers' age	78
Average origination LVR	10.0%
Weighted average LVR	18.3%
Proportion of the loan book over 75% LVR	0.0%
Number of loans in the book over 75% LVR	1
FY2022	\$165m
origination	(+\$63m vs FY2021)
Total repayments	\$85m
in FY2022	(-\$8m vs FY2021)
FY2022 repayment	14.0%
rate	(vs 16.5% in FY2021)
Compounded annual growth rate <sup>1</sup>	12.1%
Repayments from	32.1%
vintage loans (+11 years)	(vs 37.0% in FY2021)

\$721m NZ Reverse Mortgages

+\$120m (19.9%) vs June 2021



 $^{\rm 1}$  Compounded annual growth rate for the period 1 January 2017 – 30 June 2022.

#### **AUSTRALIA**

Average Ioan size	A\$148,405
Weighted average borrowers' age	77
Average origination LVR	11.6%
Weighted average LVR	20.5%
Proportion of the loan book over 75% LVR	0.1%
Number of loans in the book over 75% LVR	5
FY2022 origination	<b>\$254m</b> (+\$64m vs FY2021)
Total repayments in FY2022	<b>A\$157m</b> (+A\$2m vs FY2021)
FY2022 repayment rate	<b>15.7%</b> (vs 16.9% in FY2021)
Compounded annual growth rate <sup>1</sup>	18.6%
Repayments from vintage loans (+11 years)	<b>19.0%</b> (vs 23.3% in FY2021)

### A**\$1,154**m

AU Reverse Mortgages +A\$152m (15.2%) vs June 2021

## **AU Reverse Mortgages**

- Receivables increased by 163.8 million  $(15.2\%)^1$  to 1.24 billion.
- Growth was driven by the relaxation of COVID-19 lockdowns, growing • acceptance of reverse mortgages, promotion by the Australian Federal Government of its Home Equity Access Scheme, and advertising campaigns.
- Product specification adjustments made to Well-Life Loan and Reverse Mortgage products to increase eligible market.
- Received four awards in FY2022, including Infochoice's Best Reverse Mortgage, and Australian Mortgage Awards' 'Most Effective Digital Strategy – Lender' Excellence Award for its digital focus.
- The potential addressable market for reverse mortgages is estimated to be \$10-15 billion.<sup>2</sup>

As at 30 June 2022



RECEIVABLES

As at 30 June 2022

### \$39.2m +8.2% increase since June 2021 NET OPERATING INCOME

# +15.2%1

growth since June 2021

## NZ Reverse Mortgages

- New Zealand Reverse Mortgages net operating income (NOI) was up • 33.4% from FY2021 due to record asset growth and improved margins.
- Receivables increased \$119.8 million (19.9%) to \$721.3 million.
- Increased awareness supported by advertising and a specialist team.
- New business in 2H2022 was 17.6% higher than 1H2022.
- Outlook positive as pipeline sits well above the previous corresponding period.
- As cost of living pressures continue and indebtedness in retirement increases, greater acceptance of reverse mortgages is expected to lead to increased demand through FY2023.

As at 30 June 2022

RECEIVABLES

As at 30 June 2022

### \$32.5m +33.4% increase since June 2021 NET OPERATING INCOME

### \$721.3m +19.9%

growth since June 2021

# **Open for Business**

- Open for Business (O4B) is Heartland's first digital platform that provides unsecured loans to the small-to-medium enterprise (SME) sector, with online approval possible within one minute.
- FY2022 saw a decrease of \$0.8 million (5.8%) in O4B NOI.
- Receivables decreased \$3.3 million (2.3%)<sup>1</sup> to \$141.2 million.
- COVID-19 interrupted momentum in the O4B target market more severely than in other Business segments.
- Although there were signs of recovery early in FY2022, the arrival of the Omicron variant adversely impacted sector demand again.
- O4B growth in FY2023 will remain challenging as the SME sector struggles to accommodate difficult macro-economic, logistical and labour conditions.



As at 30 June 2022

RECEIVABLES

As at 30 June 2022

### \$13.7m -5.8% decrease since June 2021 NET OPERATING INCOME

### \$141.2m -2.3%<sup>1</sup>

decrease since June 2021

### **Asset Finance<sup>1</sup>**

- Asset Finance NOI was up 7.5% from FY2021.
- Receivables increased \$62.6 million (11.0%) to \$633.6 million.
- New business growth exceeded expectations as Heartland continues to build its intermediated partnership strategy and delivery processes.
- Demand from logistics and other productive sectors remained resilient through variable conditions. Activity remains focused in these segments.
- Significant market share opportunities exist and will be pursued in FY2023.



As at 30 June 2022

RECEIVABLES

As at 30 June 2022

### \$30.6m +7.5% increase since June 2021 NET OPERATING INCOME

### \$633.6m +11.0%

growth since June 2021

### Business

- Business includes floorplan lending to vehicle retailers and wholesale facilities to other lenders. The portfolio includes what was previously known as Business Relationship.
- Receivables increased \$74.3 million (13.4%)<sup>1</sup> to \$629.4 million.
- Growth in facility utilisation rates was driven by strong underlying • demand in motor vehicle sales combined with erratic shipping schedules.
- Heartland has onboarded new customers in this segment and supported the growth strategies of wholesale borrowers in other sectors.

As at 30 June 2022

RECEIVABLES

As at 30 June 2022

### \$30.9m +18.6%

NET OPERATING INCOME

increase since June 2021

### \$629.4m +13.4%<sup>1</sup>

growth since June 2021

### **Motor Finance**

- Motor Finance NOI was up 5.6% from FY2021.
- Receivables increased \$90.8 million (7.0%) to \$1.38 billion.
- Growth was mainly from the Motor dealer book via car dealerships, brokers and partnerships such as Kia Finance, Jaguar/Land Rover Financial Services, and Peugeot/Citroen (through Auto Distributors New Zealand Limited (Auto Distributors) under the iOwn brand). Auto Distributors have also been appointed the distributors for Opel which arrives in late September 2022.
- Growth in FY2022 was hindered by COVID-19 and the unintended effects of changes to the CCCFA introduced on 1 December 2021, which considerable reduced application automation rates and impacted conversion rates.
- Since implementing a new process for premium customers, application automation rates have started to increase.
- Portfolio performance returned to more normal levels in the last quarter of FY2022, recording a 194% increase in growth on the previous quarter and producing an annualised growth rate of 7.4% for the quarter.

### \$73.1m +5.6%

NET OPERATING INCOME

As at 30 June 2022



RECEIVABLES

As at 30 June 2022

increase since June 2021

### \$1.38b +7.0% growth since June 2021

## Personal Lending

- Personal Lending includes loans originated directly through Heartland Bank, and those originated by Harmoney in New Zealand and Australia.
- The New Zealand Harmoney channel decreased \$58.3 million (76.0%) to • \$18.4 million.
- The Australian Harmoney channel decreased by \$36.6 million (74.9%)<sup>1</sup> to \$12.2 million.
- Negotiations with Harmoney on proposed new wholesale facilities ended in March 2022. Heartland's Harmoney personal loans channel is therefore running down.
- In the current risk environment, Heartland is comfortable with this book running down.



NET OPERATING INCOME

As at 30 June 2022

RECEIVABLES

As at 30 June 2022

### \$10.3m -40.4%

decrease since June 2021

### \$64.9m -50.9%<sup>1</sup>

decrease since June 2021

### Home Loans<sup>1</sup>

- Home Loans<sup>1</sup> Receivables increased \$224.8 million (450.8%) in FY2022 • to \$274.7 million.
- The rising interest rate environment drove a high volume of applications, as customers locked in competitive rates.
- Heartland's rates were frequently market-leading across standard residential mortgage products throughout the year.
- Q2 growth was adversely impacted by the unintended effects of the • CCCFA changes introduced on 1 December 2021. Q3 advertising saw a return to rapid growth, with book size increasing by \$51.8 million.
- Strong customer retention in a competitive market. Retention rate for customers whose fixed rates expired during 2H2022 was 91.1%.
- Heartland Home Loans remains in a phase of rapid growth, and a book size of \$495 million by the end of FY2023 is being targeted.



As at 30 June 2022

RECEIVABLES

As at 30 June 2022

### \$2.1m \$0.1m As at 30 June 2021 NET OPERATING INCOME

### \$274.7m 450.8%

increase since June 2021

### Rural

- An increase in both Livestock Receivables of \$62.3 million (57.0%) to • \$171.7 million, and an increase in **Rural** Receivables of \$40.2 million (8.4%) to \$517.4 million.
- Livestock enjoyed record growth in FY2022, resulting from an increase in customers and facility utilisation rates reaching a historic high.
- New and expanded partnership opportunities that were developed in FY2022 are expected to flow positively into FY2023.
- Sheep & Beef Direct was a success story throughout FY2022, contributing 53% of total Rural new business. The product produced consistent growth, which confirmed the market niche it was developed for.
- A similar product for dairy farmers, Dairy Direct, was launched in FY2022 and is expected to grow consistently with Sheep & Beef Direct.

### \$30.2m -6.1%

NET OPERATING INCOME

As at 30 June 2022

RECEIVABLES

As at 30 June 2022

decrease since June 2021

### \$689.1m 17.5%

increase since June 2021

# Funding, liquidity and capital update



# NZ funding and liquidity

#### **Heartland Group**

Heartland Group increased borrowings by 26.9% to \$6,170.7 million, contributed to by increases in New Zealand and Australia.

Excluding StockCo Australia impacts, total borrowings increased by 16.5% to \$5,669.0 million.

#### New Zealand

- Heartland Bank increased borrowings by 16.8% to \$4,346.6 million.
  - Deposits grew 11.7% to \$3,597.1 million, largely driven by strong growth in Notice Saver.
  - In FY2022, Heartland Bank launched a 90 Day Notice Saver product at a market-leading rate following the successful launch of a 32 Day Notice Saver in late FY2021. Heartland Bank was announced Canstar's Savings Bank of the Year 2022 (fifth consecutive year), with awards for Direct Call and Notice Saver accounts.
  - Other borrowings increased by 49.0% to \$749.5 million, largely driven by increases in committed auto warehouse facility and commercial paper.
- Increased committed auto warehouse facility from \$300 million to \$400 million in September 2021, with the amount drawn down increasing by \$159.6 million.
- Total liquidity remained strong, increasing by 1.0% to \$627.9 million.
- Heartland Bank holds liquidity well in excess of regulatory minimums and maintains strong regulatory liquidity ratios.

### **Core funding ratio** 90.2%

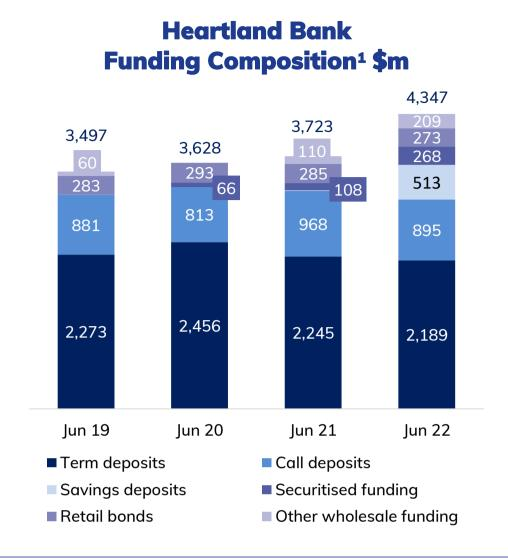
as at Jun 22 vs 75% regulatory minimum ↓3.1 pps vs Jun 21

### **1-week mismatch**

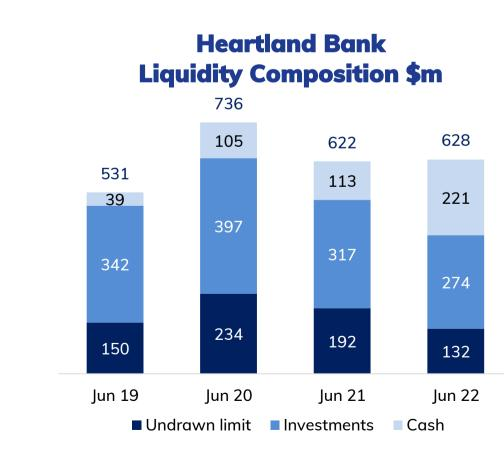
7.16% as at Jun 22 vs 0% regulatory minimum ↑60 bps vs Jun 21

#### **1-month mismatch** 6.88%

as at Jun 22 vs 0% regulatory minimum ↓90 bps vs Jun 21



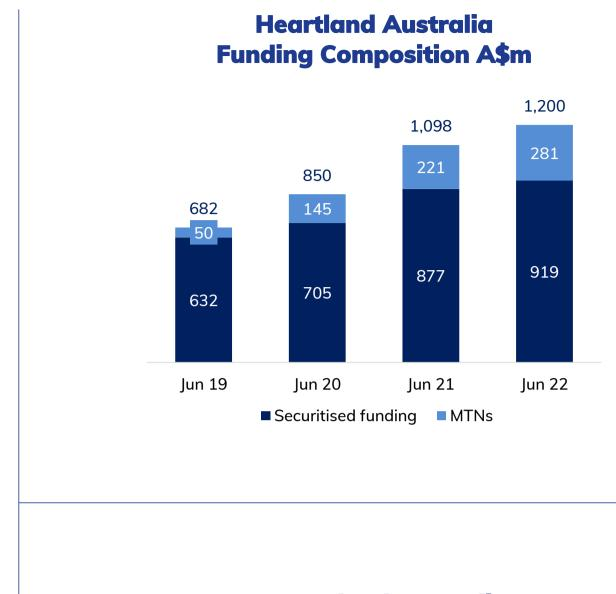




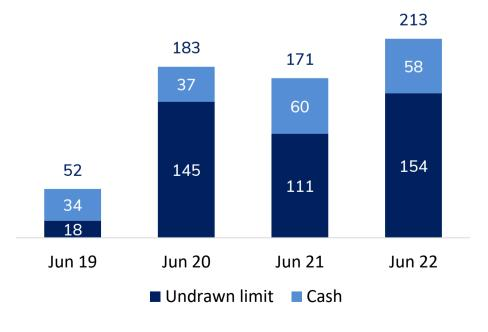
# AU funding and liquidity

#### Australia

- Heartland Australia increased borrowings by 9.3% to A\$1,200.2 million in FY2022, and has access to committed Australian reverse mortgage loan funding of A\$1.35 billion in aggregate.
- The Heartland Australia group continues to successfully progress expansion and extension of its funding facilities to cater for strong growth in its portfolios.
- Reverse mortgage securitisation warehouses maturity was extended by two and three years, and aggregate senior limits were expanded by A\$100 million, providing additional headroom to fund future growth in the portfolio.
- An additional A\$45 million Medium-Term Note (MTN) was issued in July 2021.
- An A\$115 million MTN was issued in May 2022 to refinance an existing A\$100 million MTN and provide additional funding for future growth, taking the aggregate outstanding issuance under Heartland Australia's MTN programme to A\$280 million as at 30 June 2022.
- Additionally, a A\$30 million tap into an existing A\$45 million funding line, maturing in July 2024, was issued in August 2022, adding further diversity to the funding base.

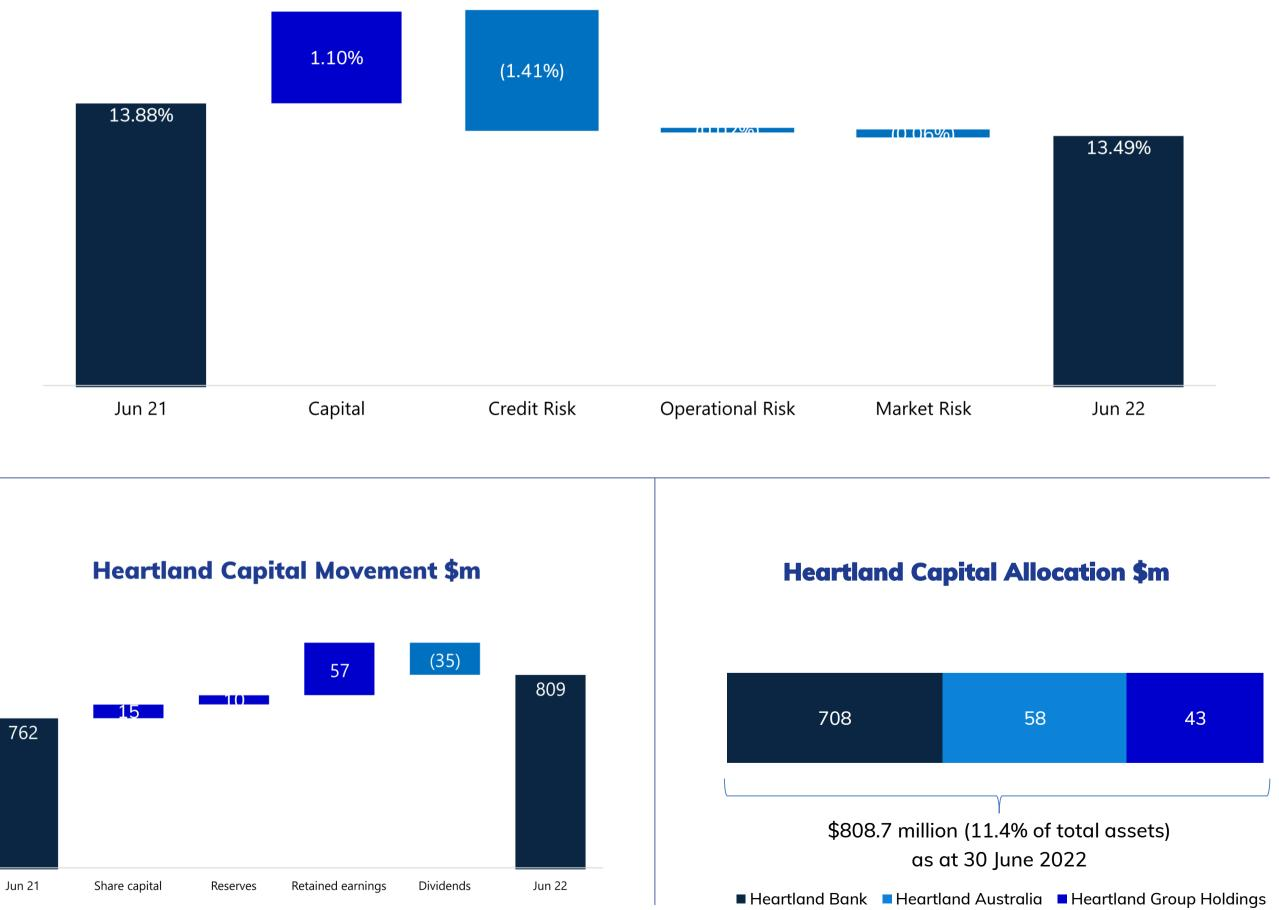


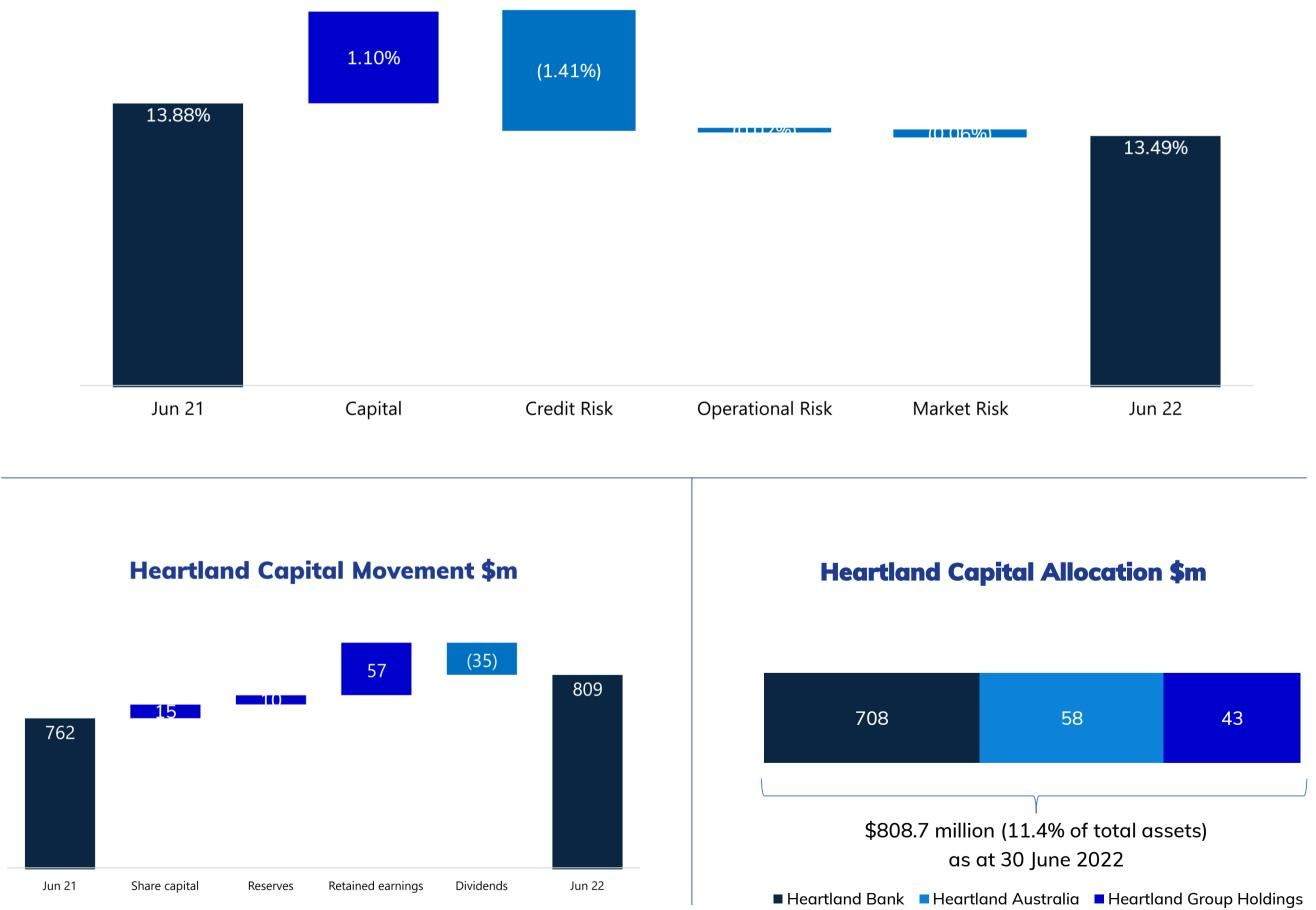




# Capital

- Partial restriction on bank dividends removed effective 1 July 2022.
- Heartland Bank's capital ratio as at 30 June 2022 is 13.49% (down from 13.88% as at 30 June 2021).
- As part of the RBNZ capital implementation review requiring an increase in capital, increases in capital will be phased in over a seven-year period beginning from 1 July 2021, requiring the minimum total capital ratio to gradually be increased from the current 10.5% to 16.0%.
- On current footings, Heartland Bank would require \$24 million additional capital to meet the 14% Tier 1 ratio requirement, and a further \$93 million to meet the 16% total capital requirement. Heartland Bank currently has no hybrid capital (additional tier 1 or tier 2) on issue.
- Heartland Bank's current capital position and organic growth in capital is expected to be sufficient to meet future minimum requirements.





#### **Heartland Bank Capital Ratio**

# Regulatory update and outlook



# **Regulatory update**

Heartland continues to monitor the significant volume of regulatory change.

#### **Changes to the CCCFA**

- Initial changes came into force on 1 December 2021.
- Heartland Bank implemented new processes and technologies to enable it to comply with these changes and continues to refine them.
- Additional CCCFA changes were announced in June 2022 (effective 7 July 2022).
- Following completion of the Government's investigation into the impact of the December 2021 changes, further changes which seek to reduce the unintended impacts of these changes are expected to be implemented in March 2023.

#### **Financial Markets (Conduct of Financial Institutions) Amendment Act 2022**

- Passed in June 2022, the Act is planned to come into force in early 2025 following a transitional period.
- Applies to registered banks, licensed insurers and licensed non-bank deposit takers and is regulated by the Financial Markets Authority (FMA).
- The Act introduces a new conduct licensing regime, the requirement to establish, implement, maintain and comply with a fair conduct programme and the regulation of incentives (via new regulations which are yet to be consulted on).
- Incentives regulations will apply both to Heartland Bank and its intermediaries involved in the distribution of its products.

#### **Proposed Deposit Takers Act**

- New legislation is being developed to:
  - strengthen the regulatory framework for all institutions that take deposits (including Heartland Bank) through the strengthening of RBNZ's supervision and enforcement powers; and
  - introduce a new depositor compensation scheme, overseen by RBNZ.
- An exposure draft of the Deposit Takers Bill is expected to be introduced to Parliament in the latter half of 2022. •

#### **Removal of RBNZ dividend restrictions placed on banks**


In June 2022, the RBNZ announced the remaining dividend restrictions placed on banks would be removed from 1 July 2022. •

#### **Climate-Related Disclosures**

Continued preparation is underway to meet the Climate-Related Disclosures obligations introduced through the Financial Sector (Climate-related Disclosures) and Other Matters) Amendment Act 2021, with Heartland's first climate statement required as part of reporting for the period ended 30 June 2024.

### Looking forward

- The current economic environment presents the obvious challenges of rising inflation and rapidly rising interest rates, tempered somewhat by low unemployment, flowing through into business and consumer confidence.
- To a meaningful extent, Heartland is insulated against these challenges due to expected levels of growth in Reverse Mortgages (driven by demographics) and Livestock (driven by global demand for protein).
- The large number of residential mortgages in New Zealand coming off fixed rates during the course of the year should support ongoing growth of Home Loans. Continued market share gains in Motor and Asset Finance is expected to underpin growth in markets that have seen supply disruptions and a decline in confidence. Similarly, Heartland's focus on parts of the rural market that are underserviced by larger banks, has the potential to offset the ongoing exit of larger rural relationship loans. However, this must be weighed against decreasing confidence levels in some sections of the market.
- With regard to risk in this environment, while Heartland has released its COVID-19 Overlay, it has adopted an Economic Overlay of \$8 million in order to provide coverage for a potential downside scenario. Alongside this, the portfolio mix has shifted towards higher quality loans, with a strong increase in particular of Reverse Mortgages, which are expected to continue to perform very well.
- Efforts will continue to create efficiencies and frictionless service at the lowest cost. It will also be a very important year for Heartland's Australian strategy – the first full year with StockCo Australia as a member of the Group, and in progressing Heartland's pathway to becoming a bank through obtaining an ADI licence in Australia.



### NPAT for FY2023

Heartland expects NPAT for FY2023 to be in the range of \$109 million to \$114 million, excluding any impacts of fair value changes on equity investments held.

# Proposed equity raise



### Equity raise offer summary

Offer size and structure	<ul> <li>Heartland is seeking to raise NZ\$200 million (Equity Raise) in new equity via at NZ\$130 million fully underwritten placement to eligible investors; and NZ\$70 million share purchase plan, with the ability for Heartland to a</li> <li>The SPP is open to all eligible shareholders with an address recorded in Heartland elected this offer structure due to the volatile market conditions to increased liquidity on both the NZX and ASX. This is important in driving lor widening demand.</li> </ul>
Use of proceeds	<ul> <li>Proceeds will be used to repay the A\$158 million acquisition finance facility provide additional growth capital for Heartland's existing businesses both i</li> </ul>
Offer price	<ul> <li>New Shares under the Placement will be issued at a fixed price of NZ\$1.80</li> <li>The underwritten fixed price represents a discount of: <ul> <li>12.8% to the ex-dividend adjusted last close of NZ\$2.065 per share of</li> <li>13.7% to the ex-dividend adjusted 5-day volume weighted average per shares will be offered under the SPP at the lower of the Placement Print NZX up to and including the closing date of the SPP.</li> </ul> </li> </ul>
Ranking and quotation	<ul> <li>New Shares issued under the Placement and the SPP will rank equally with ASX from the date of allotment.</li> <li>The New Shares issued under the Placement and SPP will not be entitled to of 26 August 2022.</li> </ul>
Underwriting	<ul> <li>Heartland's largest shareholder, Harrogate Trustee Limited, has pre-comm 9.8% following completion of the Equity Raise.</li> <li>The Placement is fully underwritten by Jarden Partners Limited.</li> </ul>

a:

d

accept oversubscriptions at its discretion.

eartland's share register that is in New Zealand or Australia on the Record Date.

to date in 2022, and its objective to further diversify its share register to promote ong-term value for all shareholders, by attracting depth of investment and

cy outstanding in relation to the recent acquisition of StockCo Australia, and to in Australia and New Zealand.

0 per share (Placement Price).

on 22 August 2022; and price (**VWAP**) of NZ\$2.0851 per share. Price or a 2.5% discount to the 5-day VWAP of Heartland shares traded on the

th existing Heartland shares on issue and will be quoted on NZX Main Board and

to the FY2022 final dividend payable on 14 September 2022, with a Record Date

mitted to participate in the placement to maintain a minimum shareholding of

# Equity raise timetable

- Eligible investors interested in participating in the Placement should contact their broker on Tuesday 23 August 2022.
- Shareholders entitled to participate in the SPP should visit <u>www.heartlandshareoffer.co.nz</u> and apply online by 7.00pm (NZST) on Monday, 5 September 2022.
- Heartland trades ex-dividend on Thursday 25 August 2022. New Shares issued under the Placement and SPP will not be entitled to the FY2022 final dividend.

Placement	
lacchicht	

Trading halt commences and Placer

Announcement of results of Placeme

ASX settlement

NZX settlement

Placement shares allotted and com

SPP<sup>2</sup>

Record date (7.00pm NZST)

Expected dispatch of Offer Docume

SPP opens

SPP closes

Announcement of results of SPP, inc

NZX and ASX settlement

SPP shares allotted and commence

Expected mailing of holding stateme

SPP shares commence trading on AS

<sup>1</sup>Dates above are subject to change and are indicative only

<sup>2</sup>Eligible shareholders with an address recorded in Heartland's share register that is in New Zealand or Australia on the Record Date can find out more about the SPP at www.heartlandshareoffer.co.nz and can apply online during the SPP period.

	Date <sup>1</sup>	
ement bookbuild opens	Tuesday 23 August 2022	
nent and trading halt lifted	Wednesday 24 August 2022	
	Friday 26 August 2022	
	Monday 29 August 2022	
mence trading on NZX Main Board and ASX	Monday 29 August 2022	

	Date <sup>1</sup>	
	Monday 22 August 2022	
ent	Thursday 25 August 2022	
	Thursday 25 August 2022	
	7.00pm NZST (5.00pm AEST) Monday 5 September 2022	
ncluding issue price in NZ\$ and A\$	Thursday 8 September 2022	
	Friday 9 September 2022	
e trading on NZX	Friday 9 September 2022	
nents	Friday 9 September 2022	
ASX	Monday 12 September 2022	

### Key risks

This section outlines the key risks that Heartland has identified as relevant to investors in the proposed equity raise. These risks may affect the future operating and financial performance of Heartland and the Heartland share price. Like any investment, there are risks associated with an investment in Heartland's shares.

This section does not (and does not purport to) set out all of the risks related to an investment in Heartland shares, the future operating or financial performance of Heartland, the proposed equity raise or general market or industry risks. Some risks may be unknown and other risks, currently believed to be immaterial, could turn out to be material.

In light of heightened geopolitical tensions, rising inflation contributing to an increasing cost of living and rapidly rising interest rates, extra caution should also be taken when assessing the risks associated with the investment. These ever-evolving situations continue to pose challenges for global financial markets and the economy as a whole. Capital markets continue to see equity securities suffer from spikes in volatility and significant price declines.

As a financial institution, Heartland is exposed to credit, capital, liquidity, market (including interest rate), operational, compliance and general business risk. Heartland has implemented structures, policies, procedures, controls and information systems that it considers appropriate to manage these risks, but there are inherent limitations to any risk management framework – Heartland is exposed to risks that may not be anticipated or are outside its control, or its risk management framework may not operate effectively. If any of Heartland's risk management processes and procedures prove ineffective or inadequate or are otherwise not appropriately implemented, Heartland could suffer unexpected losses and reputational damage which could adversely affect Heartland's business and financial performance.

Before deciding whether to invest in Heartland shares, you must make your own assessment of the risks associated with such an investment and consider whether it is suitable for you, having regard to publicly available information (including this presentation), your personal circumstances and following consultation with a financial adviser or other professional adviser.



Macro-economic conditions	<ul> <li>Increased volatility in macro-economic conditions (rising inflation, increase result of geopolitical tensions and other factors.</li> <li>Severe deterioration in macro-economic conditions could impact on the compact upon Heartland's liquidity.</li> <li>It could also result in increased credit risk through higher unemployment As a financial services group, either of those outcomes could have a material services group.</li> </ul>
Successful execution of strategic objectives	<ul> <li>Heartland's strategy involves continuing to seek and execute on growth</li> <li>The proposed equity raise will provide Heartland with capital to continue growth strategies, resulting in costs being incurred without commensura strategy. Those risks include Heartland's ability to successfully compete that Heartland's growth ambitions are, in some cases, reliant on the rece overall market conditions mean that it is more challenging to execute He environment.</li> </ul>
People and projects	<ul> <li>The tight labour market and health impacts on the workforce from the o continuity and availability of people and make recruiting of appropriately are in high demand. Resource challenges could affect the delivery of ma functioning of business operations.</li> </ul>
Information technology and cybersecurity	<ul> <li>Heartland relies on the performance, reliability and availability of its inforoperational causes, damage, interruption or failure of Heartland's key sy significant disruptions to Heartland's business, reputational damage, an</li> <li>Heartland is currently undertaking a program of investment in its inform Flexcube, provided by Oracle, which is expected to be completed by Nov completion of the Flexcube upgrade. The program is currently operating delays and/or cost overruns, and could possibly impact upon FY2023 NF</li> </ul>

asing costs of living and rapidly rising interest rates) is being experienced as a

availability and/or utility of Heartland's funding arrangements or otherwise

It for consumers and adverse financial conditions for businesses. Interial adverse impact on Heartland.

h opportunities, either through business as usual growth or acquisitions. Le to grow. There is a risk that Heartland may not be successful in executing its rate benefits being enjoyed. In addition, there are other risks associated with this in the increasingly competitive landscape in which Heartland operates; the fact ceipt of regulatory approvals which are beyond Heartland's control; and that leartland's strategy within normal timeframes and budgets in the current

ongoing prevalence of COVID-19 strains and other illnesses affects the ely qualified employees challenging. This is particularly in areas where key skills ajor projects at Heartland, achievement of strategic priorities, and the smooth

formation technology, communication and other business systems. Malicious or systems and cybersecurity measures, or compromise of data, could result in and heightened regulatory scrutiny.

mation technology systems. Heartland is upgrading its core banking system, ovember. Associated projects are also occurring, which are contingent on g on schedule, however, experience suggests that issues may arise which cause IPAT.

### Risks cont.

Biosecurity	<ul> <li>Heartland Bank has a livestock and rural funding business in New Zealar provider of specialist livestock finance for cattle and sheep farmers acros security, over livestock, which exposes Heartland to disease and mortality.</li> <li>There is presently a Foot and Mouth outbreak in Bali. Should Foot and Mouplans to stamp it out by immediately controlling movement of livestock, is available for farmers of culled livestock. Those measures, in addition to H Heartland's longer term risk, however there could be a material adverse e market price reduction in the early stages of an incursion, potential delays processing challenges.</li> </ul>
Regulatory impact	<ul> <li>The financial services sector continues to face significant regulatory scru requirements may impact both Heartland's business and its reputation. F require changes to Heartland's business plan and model and may affect</li> </ul>
Reverse Mortgage portfolio risk	<ul> <li>Heartland has portfolios of reverse mortgage loans in both New Zealand</li> <li>The terms of Heartland's reverse mortgage loans mean that a borrower of required to repay their loan will never exceed the sale proceeds of their presenceeds the value of the property). Heartland monitors and is comfortable in borrower movement to retirement care facilities, interest rates and hou on Heartland.</li> <li>Reverse mortgage loans are also an area of heightened potential reputat standards which aim to eliminate any source of potential reputational risk effectively on occasion and that Heartland could be exposed to reputation</li> </ul>
Hedge accounting	<ul> <li>Heartland endeavours to fully hedge the economics of its interest rate rist accounting treatment than the loan and deposit books. Hedge accounting correlations dislocate, it is difficult to achieve. This may cause accounting some gain or loss through profit or loss. Should this occur, it could possibl of underlying performance.</li> </ul>

and. Heartland Group recently acquired StockCo Australia, a market-leading oss Australia. Through these businesses, Heartland either finances, or takes ity risk.

Nouth disease reach Australia or New Zealand, there are Governmental response isolating, tracing and culling livestock. There are also compensation schemes Heartland's origination procedures and lending standards, are expected to limit effect on Heartland's financial performance in the short term due to a national ys in receiving compensation payments and/or lengthened trades due to

rutiny and change. Any failures by Heartland to comply with existing regulatory . Future changes in laws and regulations in New Zealand and Australia may ct Heartland's financial performance.

d and Australia.

r can choose to live in their home for as long as they wish, and the amount property. This exposes Heartland to some risk (namely that the loan balance ole with this risk, but significant movements in borrower mortality trends, trends ouse price inflation could increase that risk and have a material adverse impact

ational risk. Heartland has comprehensive origination procedures and lending isk, but there is a chance that those lending standards may not operate ional risk.

isks. The derivatives used to create these hedges are subject to different ng for derivatives is complex, and in some market environments where ordinary ng hedge ineffectiveness, or for hedge accounting relationships to fail, resulting in bly impact upon FY2023 NPAT, however it would be non-cash and not reflective

# Appendices



# **Appendix 1: Financial performance**

<b>\$</b> m	FY2022	FY2021	Change (\$)	Change (%)
Net Operating Income <sup>1</sup>	267.6	251.2	16.4	6.5%
Operating Expenses	116.8	117.7	(0.9)	(0.8%)
Impairment Expense	13.8	15.0	(1.2)	(7.7%)
Profit Before Tax	137.0	118.6	18.5	15.6%
Tax Expense	41.9	31.5	10.4	32.9%
Net Profit After Tax	95.1	87.0	8.1	9.3%

Net Interest Margin <sup>2</sup>	4.16%	4.35%	
Cost to Income ratio	43.6%	46.8%	
Impairment Expense Ratio	0.25%	0.31%	
Return on Equity	12.1%	11.9%	
Earnings per Share	16.1 cps	14.9 cps	

<sup>1</sup>Includes fair value movements.

<sup>2</sup>Adjusted for the impact of StockCo Australia.

# **Appendix 2: Financial position**

<b>\$</b> m	30 June 2022	30 June 2021	Movement (\$m)	Movement (%)
Liquid Assets	585	539	45	8.4%
Gross Finance Receivables	6,196	5,018	1,177	23.5%
Provisions	(52)	(54)	2	(3.1%)
Other Assets	362	179	183	101.9%
Total Assets	7,090	5,683	1,407	24.8%
Retail Deposits	3,593	3,183	409	12.8%
Other Borrowings	2,578	1,681	898	53.4%
Total Funding	6,171	4,864	1,307	26.9%
Other Liabilities	111	57	54	93.3%
Equity	809	762	47	6.2%
<b>Total Equity &amp; Liabilities</b>	7,090	5,683	1,407	24.8%

### Appendix 3: Reconciliation of reported with underlying results

### FY2022 one-offs included in the reported result:

- Hedging: A \$16.7 million gain was recognised in relation to derivatives that were dedesignated from hedge accounting relationships.
- Impairment provisions: \$9.6 million COVID-19 Overlay, originally raised in FY2020, remained entirely unutilised and was released in full. A new \$8.0 million Economic Overlay was created.
- Valuation of investments: a \$12.7 million fair value loss was recognised on investment in Harmoney shares, and a further \$0.3 million fair value loss was recognised on Heartland Bank's rights over a profit-sharing arrangement with a customer.
- Voluntary amortisation of intangibles: \$2.9 million expense was recognised for intangibles that are no longer expected to derive future economic benefits.
- Other non-recurring expenses: \$1.0 million.
- Aged items provisions and legacy accruals: a combined \$0.5 million of unwarranted accruals and provisions for aged legacy suspense account transactions were released.
- Tax adjustments: a \$1.2 million release of tax provisions relating to prior periods and \$0.2 million of other non-recurring tax benefits were recognised during the year.

### FY2021 one-offs included in the reported result:

- Valuation of investments: a \$3.9 million fair value gain was recognised on Harmoney shares, and a further \$0.2 million net fair value gain on other equity investments.
- Voluntarily accelerated amortisation of intangible assets: \$4.3 million expense was recognised, reflecting an acceleration of amortisation of software assets held on the balance sheet.
- Aged items provision and write-off: \$1.7 million of aged legacy suspense account transactions were written off or provisioned where collectability is uncertain.
- Other non-recurring expenses: \$0.9 million.

### \$m

Reporte

StockCo

Hedge of

Net fair

Underly

Reporte

Less:

StockCo

Volunta

Aged ite

Other no

Underly

Reporte

StockCo

Less:

COVID-

Econom

Underly

Reporte

Less:

Post-tax

Post-ta:

Tax adj

Underly

Reporte

Underly

Reporte

Underly

Reporte Underly

	FY2022	FY2021	Movement (\$m)	Movement (%)
ted NOI	267.6	251.2	16.4	6.5%
Co Australia impacts <sup>1</sup>	1.9	-	1.9	
accounting impacts	16.7	-	16.7	
r value gain/(loss) on investments	(13.0)	4.1	(17.1)	
lying NOI	262.0	247.1	14.9	6.0%
ted OPEX	116.8	117.7	(0.9)	(0.8%)
Co Australia impacts <sup>1</sup>	1.9	-	1.9	
ary (accelerated) amortisation	2.9	4.3	(1.4)	
tems provisions and legacy accruals	(0.5)	1.7	(2.2)	
non-recurring items	1.0	0.9	0.1	
lying OPEX	111.4	110.8	0.6	0.6%
ted impairment expense	13.8	15.0	(1.2)	(7.7%)
Co Australia impacts <sup>1</sup>	(0.3)	-	(0.3)	
-19 Overlay release	(9.6)	-	(9.6)	
mic Overlay created	8.0	-	8.0	
lying impairment expense	15.7	15.0	0.7	4.9%
ted NPAT	95.1	87.0	8.1	9.3%
ax StockCo Australia impacts <sup>1</sup>	-	-	-	
ax impact of one-offs	(2.3)	(0.8)	(1.5)	
ljustments relating to prior periods	1.4	-	1.4	
lying NPAT	96.1	87.9	8.2	9.3%
ed NIM	4.05%	4.35%	(29 bps)	
lying NIM	4.16%	4.35%	(19 bps)	
ed CTI	43.6%	46.8%	(3.2 pps)	
lying CTI	42.5%	44.8%	(2.3 pps)	
ed ROE	12.1%	11.9%	21 bps	
lying ROE	12.6%	12.0%	59 bps	

# **Appendix 4: International offer restrictions**

This document does not constitute an offer of New Shares in any jurisdiction in which it would be unlawful. In particular, this document may not be distributed to any person, and the New Shares may not be offered or sold, in any country outside Australia and New Zealand except in the Placement to the extent permitted below.

### Australia

The information in this presentation has been prepared on the basis that all offers of New Shares under the Placement will be made to Australian resident investors to whom an offer of shares for issue may lawfully be made without disclosure under Part 6D.2 of the Corporations Act 2001 (Cth) (Corporations Act) because of sections 708(8) to 708(11) of that act. Accordingly, if you are in Australia or a person for whom you are acquiring the New Shares under the Placement is in Australia, the offer is made to vou on the basis that:

- you are a "wholesale investor"; and
- any person for whom you are acquiring the New Shares under the Placement is in compliance with any applicable legal offer restrictions and any applicable selling restrictions set out in the Information Materials and, subject to those selling restrictions, may not need to be a "wholesale investor".

"wholesale investor" means a sophisticated investor within the meaning of section 708(8) of the Corporations Act or an experienced investor meeting the criteria in section 708(10) of the Corporations Act or a "professional investor" within the meaning of section 708(11) of the Corporations Act.

### Hong Kong

WARNING: This document has not been, and will not be, registered as a prospectus under the Companies (Winding Up and Miscellaneous Provisions) Ordinance (Cap. 32) of Hong Kong, nor has it been authorised by the Securities and Futures Commission in Hong Kong pursuant to the Securities and Futures Ordinance (Cap. 571) of the Laws of Hong Kong (the SFO). Accordingly, this document may not be distributed, and the New Shares may not be offered or sold, in Hong Kong other than to "professional investors" (as defined in the SFO and any rules made under that ordinance).

No advertisement, invitation or document relating to the New Shares has been or will be issued, or has been or will be in the possession of any person for the purpose of issue, in Hong Kong or elsewhere that is directed at, or the contents of which are likely to be accessed or read by, the public of Hong Kong (except if permitted to do so under the securities laws of Hong Kong) other than with respect to New Shares that are or are intended to be disposed of only to persons outside Hong Kong or only to professional investors. No person allotted New Shares may sell, or offer to sell, such securities in circumstances that amount to an offer to the public in Hong Kong within six months following the date of issue of such securities.

The contents of this document have not been reviewed by any Hong Kong regulatory authority. You are advised to exercise caution in relation to the offer. If you are in doubt about any contents of this document, you should obtain independent professional advice.

### Singapore

This document and any other materials relating to the New Shares have not been, and will not be, lodged or registered as a prospectus in Singapore with the Monetary Authority of Singapore. Accordingly, this document and any other document or materials in connection with the offer or sale, or invitation for subscription or purchase, of New Shares, may not be issued, circulated or distributed, nor may the New Shares be offered or sold, or be made the subject of an invitation for subscription or purchase, whether directly or indirectly, to persons in Singapore except pursuant to and in accordance with exemptions in Subdivision (4) Division 1, Part 13 of the Securities and Futures Act 2001 of Singapore (the SFA) or another exemption under the SFA.

This document has been given to you on the basis that you are an "institutional investor" or an "accredited investor" (as such terms are defined in the SFA). If you are not such an investor, please return this document immediately. You may not forward or circulate this document to any other person in Singapore.

Any offer is not made to you with a view to the New Shares being subsequently offered for sale to any other party in Singapore. On-sale restrictions in Singapore may be applicable to investors who acquire New Shares. As such, investors are advised to acquaint themselves with the SFA provisions relating to resale restrictions in Singapore and comply accordingly.

### **United Kingdom**

apply to the Company.

### **United States**

This document does not constitute an offer to sell, or a solicitation of an offer to buy, securities in the United States. The New Shares have not been, and will not be, registered under the US Securities Act of 1933 or the securities laws of any state or other jurisdiction of the United States. Accordingly, the New Shares may not be offered or sold in the United States except in transactions exempt from, or not subject to, the registration requirements of the US Securities Act and applicable US state securities laws. The New Shares will only be offered and sold in the United States to:

- •

Neither this document nor any other document relating to the offer has been delivered for approval to the Financial Conduct Authority in the United Kingdom and no prospectus (within the meaning of section 85 of the Financial Services and Markets Act 2000, as amended ("FSMA")) has been published or is intended to be published in respect of the New Shares.

The New Shares may not be offered or sold in the United Kingdom by means of this document or any other document, except in circumstances that do not require the publication of a prospectus under section 86(1) of the FSMA. This document is issued on a confidential basis in the United Kingdom to "gualified investors" within the meaning of Article 2(e) of the UK Prospectus Regulation. This document may not be distributed or reproduced, in whole or in part, nor may its contents be disclosed by recipients, to any other person in the United Kingdom.

Any invitation or inducement to engage in investment activity (within the meaning of section 21 of the FSMA) received in connection with the issue or sale of the New Shares has only been communicated or caused to be communicated and will only be communicated or caused to be communicated in the United Kingdom in circumstances in which section 21(1) of the FSMA does not

In the United Kingdom, this document is being distributed only to, and is directed at, persons (i) who have professional experience in matters relating to investments falling within Article 19(5) (investment professionals) of the Financial Services and Markets Act 2000 (Financial Promotions) Order 2005 ("FPO"), (ii) who fall within the categories of persons referred to in Article 49(2)(a) to (d) (high net worth companies, unincorporated associations, etc.) of the FPO or (iii) to whom it may otherwise be lawfully communicated (together "relevant persons"). The investment to which this document relates is available only to relevant persons. Any person who is not a relevant person should not act or rely on this document.

• "qualified institutional buyers" (as defined in Rule 144A under the US Securities Act); and

dealers or other professional fiduciaries organized or incorporated in the United States that are acting for a discretionary or similar account (other than an estate or trust) held for the benefit or account of persons that are not US persons and for which they exercise investment discretion, within the meaning of Rule 902(k)(2)(i) of Regulation S under the US Securities Act.

# Thank you

For Heartland's FY2022 full year results announcement, please see shareholders.heartland.co.nz



